


Questica Financial Reports

Questica Budget Series

Dr. Tammara Sherman June 2018





Questica Financial Reports

Questica Budget Series





Name & Department
Prior experience with Questica
Current challenges with financial reports or Questica
Hope to learn









To teach you how to run the financial reports in Questica and to inform about basic Questica report operations.





Session Objectives

At the end of this session, you will be able to:

- Articulate the function and purpose of the 3 types of financial reports
- Access Questica and navigate to the financial reports
- * Run and read the Expense Projection, Fund Balance, and Financial Summary reports
- Expand sections to view detail
- Search within reports
- Save parameter sets
- Drill down and up to other reports
- Distinguish between different export options
- Download and print reports
- Identify the connection between Questica, CFS, and FDW
- ✤ Use Autofill
- Schedule reports
- Use Report Tools to manage parameters and schedules





Opening (10 minutes)
Background and Overview (20 minutes)
Guided Practice (70 minutes)
Do-It-Yourself (15 minutes)
Closing (5 minutes)

* Estimates are given. However, times may vary depending on interaction









How can I get a balance for fund?
How can I get a financial summary for a fund?
How can I get an expense projection for a fund?
How can I get detail about the information in my reports?







Financial Reports Overview





System of Record for budget information

Integrates budget information with CFS

Allows you to run budget reports

Web-based budgeting system

* Future functionality will allow you to request changes for operating and position budgets







Finance Data Warehouse

- Reporting system
- Snapshot of selected data
- Not going away

• Production system

CFS

- System of record
- All data is entered and resides here

Questica Budget System

- Budgeting system
- Easy to read reports
- Red is bad













Expense Projection Reports

Expense Projection

- 8 reports
- 6 Levels:

Campus, Business Unit, Fund, Division, College / Area, Department, Program Project Class

• Shows

Budgets, actuals, encumbrances, YTD information, projections

EP06 - Expense Projection by Fund and Department with Program, Project and Class

Budget Year	2017-2018													
As Of Date	June 30, 2018													
Business Unit	BKCMP - Campus													
Fund	BK001 - CSUB Opera	ting Fund												
Division	D21000 - Business A	dmin Services												
College/Area	All the states into													
Department	All the second second	ine a												
	Program	Project	Class	Orig Base	Adj Base	Final Bud	Actual	Encumb	YTD Total	YTD Bal	YTD %	Projection	Proj Bal	Proj %
Salaries														
601 - Regular Salaries and Wages						10.000	10.00			1000			100	10.000
Total Salaries				10,000	10,000	10,000	10,000		10,000	100		1000	1000	
Benefits														
603 - Benefits Group						10.000	10,000		10.000		100			10.00
Total Benefits						10.00	10.00		10.00		10.00	1000		1000
Operating Expenses														
604 - Communications				-			330		330	(330)	100.0%	330	(330)	100.0%
660 - Misc, Operating Expenses				6,728	6,728	6,728	5,265		5,265	1,463	78.3%	5,265	1,463	78.3%
Total Operating Expenses				6,728	6,728	6,728	5,595		5,595	1,133	83.2%	5,595	1,133	83.2%
Total Expenses				202,388	202,388	311,440	294,187		294,187	17,253	94.5%	294,187	17,253	94.5%

Totals may differ due to rounding. May 10, 2018 03:14 PM

EP06 - Expense Projection by Fund and Department with Program, Project and Class

Page 1 of 1

Refer to the Questica Financial Reports QRG





12

Fund Balance Reports

Fund Balance

- 6 Reports
- 5 Levels

Campus, Business Unit, Division, College / Area, Department

Shows

Beginning and ending balances, total revenues, total expenses, expenses for salaries, benefits, and operating, and transfers in/out

FB06 - Fund Balance by Business Unit and Department

Budget Year Business Unit		2017-2018											
		BKCMP - Campu	BKCMP - Campus										
Divisior	7	D21000 - Busines	D21000 - Business Admin Services										
College/Area		10.000	IN THE PART AND A DECIMAL										
		Beginning	Total	Salary	Benefit	Operating			Transfer	Transfer	Ending		
Fund		Beginning Balance	Total Source	Salary Expense	Benefit Expense	Operating Expense	Encumb	Total Use	Transfer In	Transfer Out	Ending Balance		
Fund BK001	CSUB Operating Fund						Encumb	Total Use 294,187					
	CSUB Operating Fund CF-Operating Fund	Balance	Source	Expense	Expense	Expense			In	Out	Balance		
BK001		Balance (1,992,005)	Source -	Expense 179,540	Expense 109,052	Expense 5,595	-	294,187	in -	Out -	Balance (2,286,192)		

Totals may differ due to rounding May 10, 2018 03:24 PM

FB06 - Fund Balance by Business Unit and Department

Page 1 of 1

Refer to the Questica Financial Reports QRG





Fund Summary Reports

Fund Summary

- 13 Reports
- 5 Levels Campus, Business Unit, Division, College / Area, Department

Budget Year		2017-2018										
Business Unit Fund Division College/Area Department		BKCMP										
		BK001	BK001									
		and the second sec	an an Anna Anna an									
		and the second second	100 Million Annual Annual						Load Program, Project, Class version			
Account		Original Base	Adjusted Base	Final Budget	Actual	Encumbrance	Total	Fav(Unfav)	Budget 9			
ource of	Funds											
otal Sou	rce of Funds		-	-	-	-			0.00			
se of Fu	nds											
alaries												
601	Regular Salaries and Wages	10,000	100,000	1000	1000		1000					
ub-Total !	Salaries			- 10 M	10.00		10.04	100	10 M			
enefits												
603	Benefits Group			100.00			100.000					
ub-Total I	Benefits			100.00								
perating	Expenses											
604	Communications	-	-	-	330	-	330	(330)	100.00			
660	Misc. Operating Expenses	6,728	6,728	6,728	5,265	-	5,265	1,463	78.25			
Sub-Total Operating Expenses		6,728	6,728	6,728	5,595	-	5,595	1,133	83.16			
Total Use of Funds		202,388	202,388	311,440	294,187	-	294,187	17,253	94.46			
Net Source and Use of Funds		(202,388)	(202,388)	(311,440)	(294,187)	-	(294,187)	17,253	94.46			
ransfers	3											
ransfers	s In											
Sub-Total Transfers In		-	-	-	-	-	-	-	0.00			
ransfers	s Out											
otals may o	liffer due to rounding											
av 10_20	18 03:33 PM	ESC	6 - Fund Summary	by Fund and Depart	ment				Page 1 of			

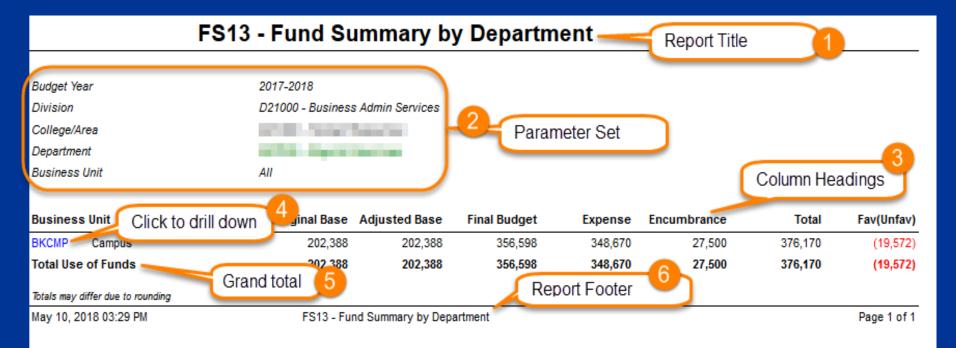
FS06 - Fund Summary by Fund and Department

Refer to the Questica Financial Reports QRG















Budget

Original, Adjusted, Final Budgets

Other

- Total Source Total Revenues
- Total Use Total Expenses
- Total Total Expenses
- Fav(Unfav) Difference between Final Budget and Total
- Budget % Percent of Final Budget used

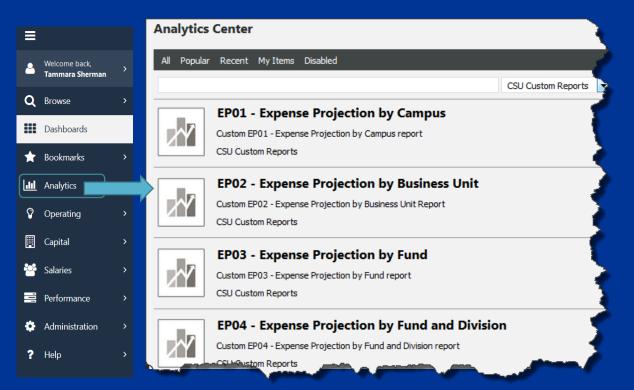
Refer to the Questica Financial Reports QRG





Questica Navigation

Questica.csub.edu





Hands - On

5 Guided Practice Activities





Independent Practice











Training Handouts

- Questica Financial Reports Handout
- Questica Financial Reports QRG

Web Resources

General information FAQ Job Aids Training information

Contacts

- Help Desk
- College / Area Budget Analyst
- Academic and Non-Academic Liaisons
- University Budget Officer







Web Resources

- Questica Budget System
- Questica Financial Reports Training Information







To teach you how to run the Financial reports in Questica and to inform about basic Questica report operations.







How can I get a balance for fund?
How can I get a financial summary for a fund?
How can I get an expense projection for a fund?
How can I get detail about the information in my reports?







Session Objectives

At the end of this session, you will be able to:

- Articulate the function and purpose of the 3 types of financial reports
- Access Questica and navigate to the financial reports
- * Run and read the Expense Projection, Fund Balance, and Financial Summary reports
- Expand sections to view detail
- Search within reports
- Save parameter sets
- Drill down and up to other reports
- Distinguish between different export options
- Download and print reports
- Identify the connection between Questica, CFS, and FDW
- ✤ Use Autofill
- Schedule reports
- Use Report Tools to manage parameters and schedules







